# 2021 Bitmoji

## Brand Guidelines



#### INTRODUCTION

We developed these guidelines to help everyone use the Bitmoji brand.

When we say "brand assets," we mean the Bitmoji wordmark, Bitmoji app icon, Bitmoji logo, Bitmoji avatars, Bitmoji artwork, and our other features and product names.

If you'd like to use our brand assets in a way not covered by these guidelines, please fill out this request form.

REQUEST FORM

We update these guidelines periodically, so please check in often to see what's new!



#### CONTENTS

THE BASICS

LOGOS

DESIGN

LANGUAGE

TERMINOLOGY

PRESS



Bitmoji Do's & Don'ts	1
Logos	2
Misuse	3
Wordmark Usage	4
Clear Space and Minimum Size	5
Color Palette	7
Typeface	9
Talking About Bitmoji	10
Talking About Friendmoji	11
Talking About Actionmoji	12
Talking About Bitmoji Stories & Bitmoji TV	13
Talking About Bitmoji Avatar Styles	14
Designing Your Apps & Products	15
How To Speak Bitmoji	17
Press Inquiries	18

#### **BITMOJI DOS & DON'TS**

Here are a few things to keep in mind when using Bitmoji.

#### DO

- Use your Bitmoji avatar for personal and non-commercial use
- Use your Bitmoji avatar for non-monetized media, such as a personal profile picture
- Download and use visual assets provided in our Press Kit
- Follow all of Bitmoji and Snap Inc.'s Terms of Service, Community Guidelines, and Privacy Policy
- Make your grandma a Bitmoji



- Monetize Bitmoji's brand assets or artwork
- Use Bitmoji's brand assets or artwork as part of your marketing materials
- Sell Bitmoji merchandise
- Copy the Bitmoji look and feel
- Use Bitmoji's brand assets or artwork in a way that suggests or implies partnership, sponsorship, or endorsement by Bitmoji or Snap Inc.
- Incorporate Bitmoji's brand assets, artwork, or anything confusingly similar, into any other trademarks, names, domain names, usernames, or logos
- Use visual Bitmoji brand assets taken from third-party sources
- Use trademarks, names, domain names, usernames, logos, or other content that imitate or could be confused with any of the Bitmoji brand assets
- Feature Bitmoji's brand assets in connection with pornography, illegal activities/marketplaces, or other materials that violate Bitmoji and Snap Inc.'s Terms of Service, Community Guidelines, or Privacy Policy

## LOGOS

Bitmoji is represented by an app icon and a wordmark.

The Bitmoji logos symbolize a fun and personal experience. Use the full-color Bitmoji app icon when displayed alongside other app icons.



APP ICON



# Bitmoji

WORDMARK



## LOGOS: MISUSE

We usually love it when people don't take us seriously!

A couple exceptions though.



DON'T apply outlines



DON'T add drop shadows or other special effects





DON'T transform or distort in any way – e.g. skew, rotate, stretch



DON'T alter any elements – e.g. the face in the app icon



DON'T add or subtract elements – e.g. removing the rainbow bar from the wordmark or adding facial features to the app icon



DON'T modify transparency





DON'T type the word Bitmoji and connect it to the logo

DON'T contain in a shape – e.g. putting the logo in a circle or box






#### WORDMARK USAGE

The Bitmoji wordmark either has dark or light text as found in the Press Kit.

Never show the Bitmoji wordmark in any color other than what is in the Press Kit.







On a dark background, use the wordmark in light text



On a midtone color background, use the wordmark in light text




On a white background, use the wordmark in dark text



## CLEAR SPACE AND MINIMUM SIZE

Everyone needs some personal space, including the Bitmoji logo.

When you're using the Bitmoji logo with other graphic elements, make sure you give it some room to breathe. The empty space around the logo should be at least 50% of the width of the logo. To ensure the logo maintains its visual impact, do not make the logo any smaller than a quarter inch or 18 pixels wide.



CLEAR SPACE





.25in or 18px


#### MINIMUM SIZE



### CLEAR SPACE AND MINIMUM SIZE

Only display the Bitmoji logo alongside the Snapchat app icon and Spectacles logo as shown here.

You may display the Bitmoji logo side-by-side with other logos. If you include the Bitmoji logo next to other logos, please display it in the same size as other logos. Don't display the Bitmoji logo larger than your own marks or branding.







## COLOR PALETTE

Primary Color – App Icon

Bitmoji Green is our brand color. It appears in our app icon, as well as many of our visual assets.



APP ICON





BITMOJI GREEN HEX #39CA8E CMYK 18, 21, 0, 12 PANTONE: 2412 C

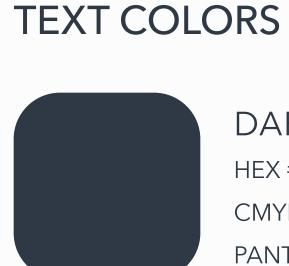


## COLOR PALETTE


## Secondary Colors – Wordmark

This color palette is used in the Bitmoji wordmark.

HEX #2E3945 is used in the dark version of the wordmark. HEX #FFFFFF is used in the light version of the wordmark. The other four colors are used in the bar beneath the text "Bitmoji.



#### **BAR COLORS**





DARK TEXT HEX #2E3945 CMYK 33, 17, 0, 73 PANTONE: 432C

	WI
	HΕ>
	СМ
	PAN

#### HITE TEXT X #FFFFFF /IYK 0, 0, 0, 0 NTONE: n/a

HEX #2E3945 CMYK 33, 17, 0, 73 PANTONE: 432C

HEX #F1C40F CMYK 0,19, 94, 5 PANTONE: 109C





#### TYPEFACE

For titles, headlines, and body copy, use Avenir Next.

It's a friendly, casual, and straightforward typeface that complements the Bitmoji brand.





# Avenir Next

– Created by Adrian Frutiger, 1988



## LANGUAGE: TALKING ABOUT BITMOJI

"Bitmoji" can refer to the product, the app, personalized stickers, or your avatar.

Sometimes you may need to refer to Bitmoji and our other products and features. To discuss them, you may explain how your product is integrated with Bitmoji, or describe your product as it relates to Bitmoji.

#### DO

- Use the full name "Bitmoji" without any modification
- Capitalize the word "Bitmoji," except when you're referring to Bitmoji's web address bitmoji.com
- Refer to stickers as Bitmoji stickers
- Refer to your avatar as a Bitmoji avatar
- within an article, title, or report



• Display the word "Bitmoji" in the same font size and style as the content surrounding it - e.g.

- Modify the word "Bitmoji" in any way, such as by capitalizing the "M", adding extra characters, or separating it into two words (i.e. BitMoji, Bitemoji, Bit Moji)
- Translate "Bitmoji"



## LANGUAGE: TALKING ABOUT FRIENDMOJI

Friendmoji is special because friendship is special!

#### DO

- Use the full name "Friendmoji" without any modification
- Capitalize the word "Friendmoji"
- Refer to Friendmoji as a product of Bitmoji or Snap Inc.



- Modify the word "Friendmoji" in any way, such as by capitalizing the "M" or separating it into two words (i.e. FriendMoji, Friend Moji, Friend mojo)
- Translate "Friendmoji"





## LANGUAGE: TALKING ABOUT ACTIONMOJI

Driving to a party? Flying out? Actionmoji knows where all the action is at.

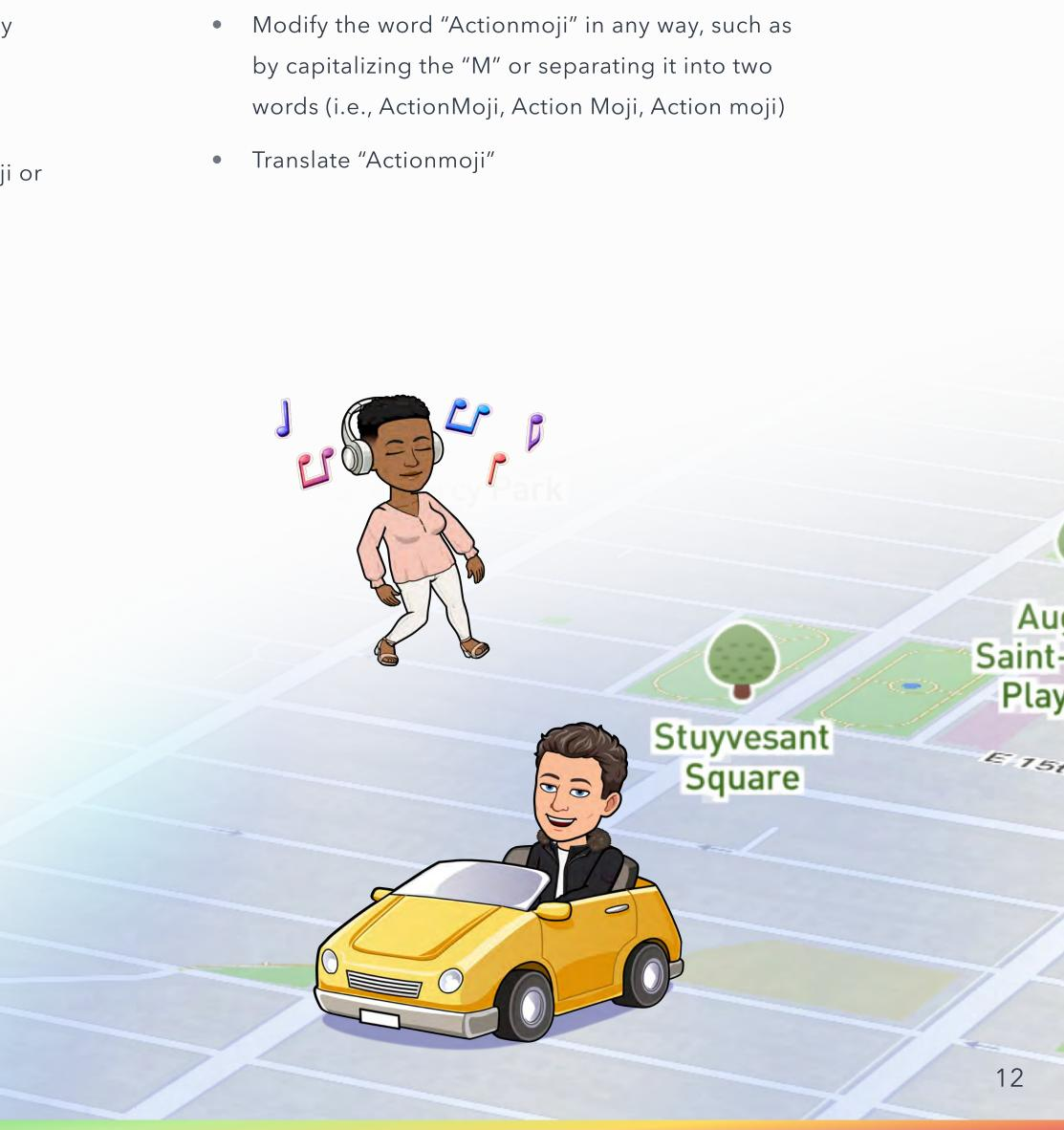
#### DO

- Use the full name "Actionmoji" without any modification
- Capitalize the word "Actionmoji"
- Refer to Actionmoji as a product of Bitmoji or Snap Inc.





- by capitalizing the "M" or separating it into two words (i.e., ActionMoji, Action Moji, Action moji)




## LANGUAGE: TALKING ABOUT BITMOJI STORIES & BITMOJI TV

See what your Bitmoji is up to – they star in Snapchat's Bitmoji Stories and Bitmoji TV!

#### DO

- Use the full name "Bitmoji Stories" or "Bitmoji TV" without any modification
- Capitalize the words "Bitmoji Stories" and "Bitmoji TV" as shown
- Refer to Bitmoji Stories and Bitmoji TV as products of Bitmoji or Snap Inc.





## DON'T

• Translate "Bitmoji Stories" and "Bitmoji TV"



## LANGUAGE: TALKING ABOUT BITMOJI AVATAR STYLES

There are three different art styles for Bitmoji avatars. There are 2D and 3D Bitmoji avatars.

#### DO

• Capitalize the avatar style names: Bitmoji Deluxe, Bitmoji Classic, and Bitstrips

#### 2D BITMOJI



Bitmoji Deluxe

#### **3D BITMOJI**




PBR Shaded



#### DON'T

• Translate the Avatar Style names





Standard Shaded

Low Res Model



#### LANGUAGE: DESIGNING YOUR APPS AND PRODUCTS

Here are some tips on how to describe your product's uniqueness while being mindful of Bitmoji's trademarks. If you are using Bitmoji Kit, your app must comply with the Bitmoji Kit Partnership Integration Checklist. If you are looking for examples, see Tips for Bitmoji Kit App Review.

#### BITMOJI KIT CHECKLIST

#### DO

- Name your app, website, or product something that is unique and original to you
- Design an original logo or app icon that represents your brand



#### APP REVIEW TIPS

- Use "Bitmoji" or "Bitmo" in your app name, website name, domain name, or product name
- Use any of Bitmoji's trademarks or logos or other source-identifiers (Bitmoji avatar and/or Bitmoji stickers) as part of your brand identity, which includes your app icon, logo, and product design
- Describe your app as "for Bitmoji" when it is not integrated with the Bitmoji platform or specifically designed to complement the Bitmoji app
- Use any of Bitmoji's artwork as your own or as part of your product and its services
- Suggest that Bitmoji sponsors or endorses your app, website, or product



## LANGUAGE: DESIGNING YOUR APPS AND PRODUCTS

#### Examples of misuse

Do not incorporate any Bitmoji artwork or brand elements into your apps or products, including promotional materials such as app store screenshots.

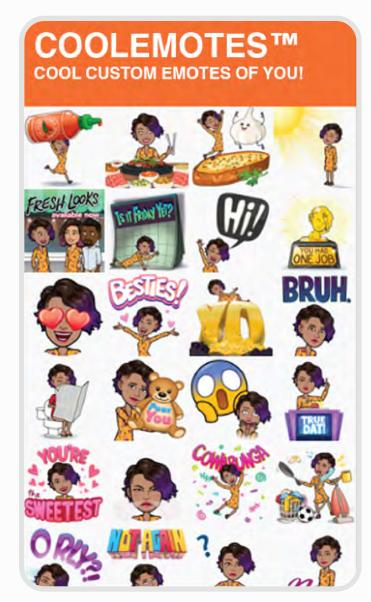

















16

#### TERMINOLOGY

How to speak Bitmoji

BITMOJI

Bitmoji can refer to the product, the app, personalized stickers, or your avatar.

#### FRIENDMOJI

Friendmoji includes you and a friend in a single Bitmoji.

**BITMOJI STORIES** 

Bitmoji Stories is your very own comic strip, starring you and your friends on Snapchat.

**BITMOJI TV** Bitmoji TV stars your Bitmoji on their own TV show on Snapchat.

ACTIONMOJI

Actionmoji shows what your Bitmoji is doing on the Snap Map. Actionmoji can change based on your location, the time of day, and how fast you're traveling.

**AVATAR STYLE** 

AVATAR DESIGNER


The section in the Bitmoji app for creating and modifying your avatar and changing outfits.



The art style of your avatar - Bitmoji Deluxe, Bitmoji Classic, and Bitstrips.



For press inquiries, please contact media@bitstrips.com



## Press Inquiries

